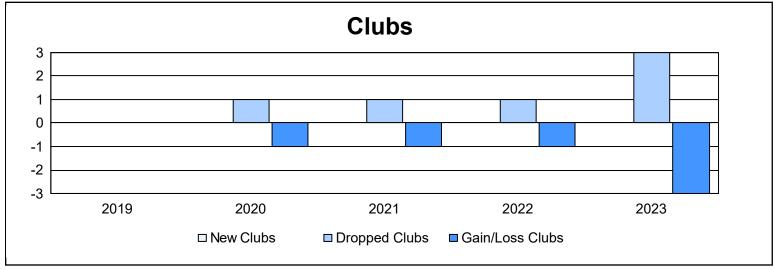
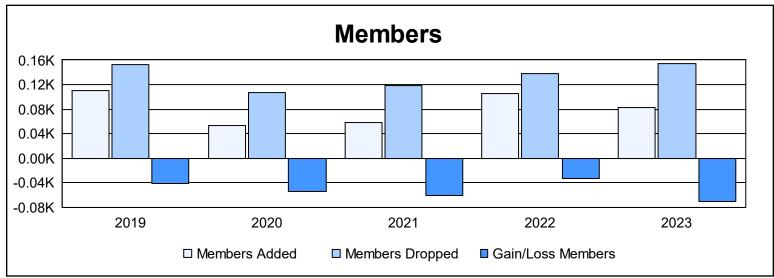
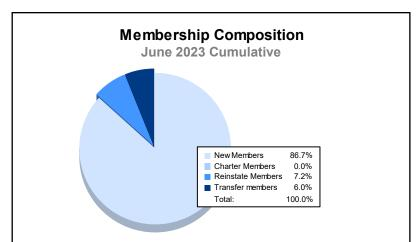
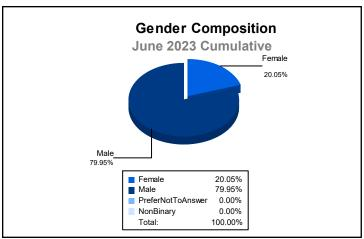
District 26 M7 As of June 2023 Cumulative

Year	New Clubs	Dropped Clubs	Gain/ Loss Clubs	New Members	Charter Members	Reinstate Members	Transfer Members	Total Member Added	Total Members Dropped	Gain/ Loss Members
2018-2019	0	0	0	95	0	9	7	111	153	-42
2019-2020	0	1	-1	49	0	4	0	53	107	-54
2020-2021	0	1	-1	52	0	5	1	58	118	-60
2021-2022	0	1	-1	95	0	7	3	105	138	-33
2022-2023	0	3	-3	72	0	6	5	83	154	-71
Average	0	1	-1	73	0	6	3	82	134	-52









MBR0065 Page 2 of 2 9/8/2023 4:14:07PM